HOMEDICS°

ARMH-110 PERSONAL PORTABLE AROMA DIFFUSER INSTRUCTION MANUAL

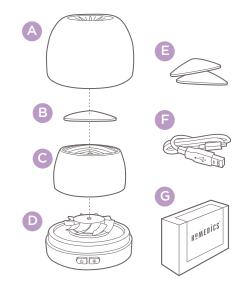


THE HOMEDICS AROMA COLLECTION

From beautiful diffusers to pure essential oils, HoMedics Aroma products complement your natural, healthy lifestyle. Once you try a diffuser, you'll want one for every room. Add more to your home or buy a thoughtful gift for someone. Browse the entire product collection at www.homedics.com.

CONTENTS

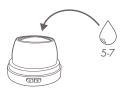
- A Outer cover
- B Essential oil pad
- C Inner cover
- D Diffuser base
- E Replacement oil pads
- F Power cable
- G Essential oil starter kit

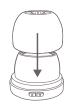


HOW TO USE

- 1. Remove the cover from the base, then add 5-7 drops of essential oil onto the microfiber pad.
- 2. Place the cover back onto the base.
- 3. Choose your aroma and light settings.





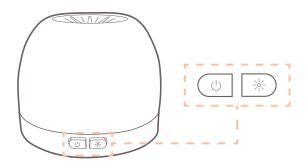


AROMA

Your diffuser has two aroma options. Press \circlearrowleft once for continuous aroma. Press again for intermittent aroma (30 seconds on, 30 seconds off). Press a third time to turn the fan off.

COLOR-CHANGING LIGHT

Press * once to turn on the color-changing light. Press again to stop on a preferred color. Press a third time to turn the light off.



WHEN USING THE POWER CABLE

When using the power cable, plug the power cable into a USB port, then plug the other end into your diffuser. The diffuser will continue to operate as long as it is plugged in.

WHEN USING AAA BATTERIES

Open the battery compartment, insert 2 batteries, then close the compartment. The diffuser will continue to operate until the battery power is depleted.

CLEANING AND CARE

- 1. Before cleaning the unit, turn the power off and make sure the diffuser is unplugged.
- 2. Remove the cover and microfiber pad.
- 3. Use a soft cloth to wipe the inside and surface of the diffuser.

Microfiber pads should be changed when switching to a different essential oil.

To Clean the Surface


Clean the surface of your diffuser with a clean, damp, soft cloth as often as needed.

BREATHE IN BLISS

WITH HOMEDICS ESSENTIAL OILS AND DIFFUSERS

Turn any room into an aromatherapy oasis with HoMedics Essential Oils and Diffusers. Just add a few drops of pure essential oil for naturally fragrant, longlasting mist. Whether you want to boost energy or enhance relaxation, there's an essential oil for every mood.

Find yours at www.homedics.com.



ESSENTIAL OILS

Visit us online to stock up on your favorite HoMedics Essential Oils, including our single notes and signature blends. **www.homedics.com** Homedics is a registered trademark of Homedics, LLC.

CONTACT US

For service in the USA

email: cservice@homedics.com

tel: 1-800-466-3342

Monday to Friday, 8:30am - 7:00pm EST

For service in Canada

email: cservice@homedicsgroup.ca

tel: 1-888-225-7378

Monday to Friday, 8:30am - 5:00pm EST



TROUBLESHOOTING

Problem	Possible Cause	Solution
No power	Unit is not connected	Plug unit in
	Unit does not have batteries	Insert two AAA batteries
	Unit is powered off	Press the power button
Peculiar odor	Excessive oil has soaked the microfiber pad for an excessive period of time	Replace microfiber pad
Excessive noise	Unit is not level	Place unit on a flat, even surface

IMPORTANT SAFETY INSTRUCTIONS

WHEN USING ELECTRICAL PRODUCTS, ESPECIALLY WHEN CHILDREN ARE PRESENT, BASIC SAFETY PRECAUTIONS SHOULD ALWAYS BE FOLLOWED. INCLUDING THE FOLLOWING:

READ ALL INSTRUCTIONS BEFORE USING

- Always place diffuser on a firm, flat surface.
- Always unplug the unit after using and before cleaning
- DO NOT reach for a unit that has fallen into water. Unplug it immediately.
- DO NOT place or drop into water or other liquids.
- Use this unit only for its intended use as described in this document, the quick start guide and user guide.
- Do not use attachments not recommended by HoMedics; specifically any attachments not provided with this unit.
- NEVER drop or insert any object into any opening.
- DO NOT place the diffuser near heat sources, such as a stove.
- Always keep the cord away from high temperature and fire.

- DO NOT use outdoors. For indoor use only.
- Never cover the unit while it is operating.
- If the cord sustains damage, you must stop using this product immediately and contact HoMedics consumer relations (see Warranty section for consumer relations contact information).
- Do not attempt to adjust or repair the unit.
 Servicing must be performed by professional or qualified personnel.
- Stop using this unit if there is an unusual noise or smell.
- Unplug this unit when not in use for a long period of time.
- Do not wash, adjust, or move this unit without first unplugging it from the electrical outlet.
- Keep this unit out of reach of children.

BATTERY PRECAUTIONS

- 1. Replace all batteries at the same time. Do not mix new and used batteries.
- 2. Clean the battery contacts and the contacts of the device with dry cloth prior to installing the batteries.
- 3. Ensure the batteries are installed correctly with regard to polarity (+/-).
- 4. Remove batteries from the unit when the unit is not used for an extended period of time.
- 5. Keep batteries away from children.
- 6. Batteries are small objects and could be ingested. If swallowed, contact a physician at once.
- 7. Remove depleted batteries from the unit promptly. Dispose of used batteries safely.
- 8. Do not open batteries or dispose of in fire.

LIMITED ONE YEAR WARRANTY

HoMedics sells its products with the intent that they are free of defects in manufacture and workmanship for a period of one year from the date of original purchase, except as noted below. HoMedics warrants that its products will be free of defects in material and workmanship under normal use and service. This warranty extends only to consumers and does not extend to Retailers.

To obtain warranty service on your HoMedics product, contact a consumer relations representative for assistance. Please make sure to have the model number of the product available.

HoMedics does not authorize anyone, including, but not limited to, Retailers, the subsequent consumer purchaser of the product from a Retailer or remote purchasers, to obligate HoMedics in any way beyond the terms set forth herein. This warranty does not cover damage caused by misuse or abuse; accident; the attachment of any unauthorized accessory; alteration to the product; improper installation; unauthorized repairs or modifications; improper use of electrical/power supply; loss of power: dropped product: malfunction or damage of an operating part from failure to provide manufacturer's recommended maintenance: transportation damage; theft; neglect; vandalism; or environmental conditions; loss of use during the period the product is at a repair facility or otherwise awaiting parts or repair; or any other conditions whatsoever that are beyond the control of HoMedics.

This warranty is effective only if the product is purchased and operated in the country in which the product is purchased. A product that requires modifications or adoption to enable it to operate in any other country than the country for which it was designed, manufactured, approved and/or authorized, or repair of products damaged by these

modifications is not covered under this warranty.

THE WARRANTY PROVIDED HEREIN SHALL BE THE SOLE AND EXCLUSIVE WARRANTY. THERE SHALL BE NO OTHER WARRANTIES EXPRESS OR IMPLIED INCLUDING ANY IMPLIED WARRANTY OF MERCHANTABILITY OR FITNESS OR ANY OTHER OBLIGATION ON THE PART OF THE COMPANY WITH RESPECT TO PRODUCTS COVERED BY THIS WARRANTY. HOMEDICS SHALL HAVE NO LIABILITY FOR ANY INCIDENTAL. CONSEQUENTIAL OR SPECIAL DAMAGES. IN NO EVENT SHALL THIS WARRANTY REQUIRE MORE THAN THE REPAIR OR REPLACEMENT OF ANY PART OR PARTS WHICH ARE FOUND TO BE DEFECTIVE WITHIN THE EFFECTIVE PERIOD OF THE WARRANTY. NO REFUNDS WILL BE GIVEN. IF REPLACEMENT PARTS FOR DEFECTIVE MATERIALS ARE NOT AVAILABLE, HOMEDICS RESERVES THE RIGHT TO MAKE PRODUCT SUBSTITUTIONS IN LIEU OF REPAIR OR REPLACEMENT.

This warranty does not extend to the purchase of opened, used, repaired, repackaged and/ or resealed products, including but not limited to sale of such products on Internet auction sites and/or sales of such products by surplus or bulk resellers. Any and all warranties or guarantees shall immediately cease and terminate as to any products or parts thereof which are repaired, replaced, altered, or modified, without the prior express and written consent of HoMedics.

This warranty provides you with specific legal rights. You may have additional rights which may vary from country to country. Because of individual country regulations, some of the above limitations and exclusions may not apply to you.

For more information regarding our product line in the USA, please visit: www.homedics.com. For Canada, please visit: www.homedics.ca.